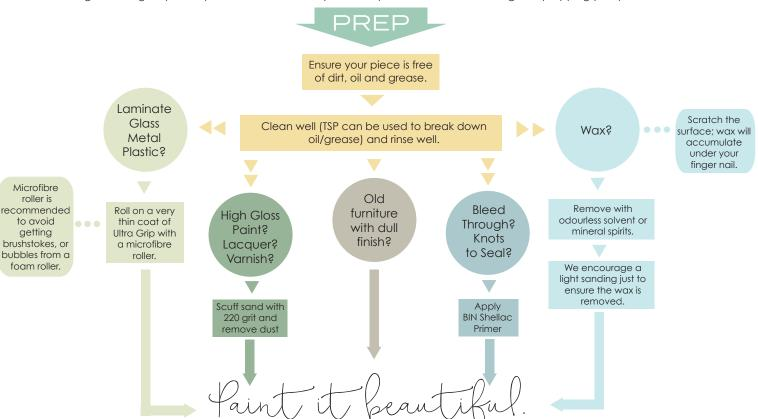
# FUSION MINERAL PAINT

With excellent adhesion, coverage and durability, your piece is bound to last for many years to come. A little prep goes a long way! For optimum results it's always best to spend a little time assessing and prepping your piece.

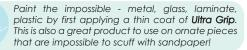


## **APPLICATION**

You're bound to paint it beautiful with our Fusion brushes & accessories. Want that old world, hand painted look? Use our natural bristle brush. Looking for a flawless finish? Use our synthetic brush or microfiber roller. Our synthetic/natural blend Staalmeester brushes offer a superior flawless finish. An excellent investment for the avid painter.



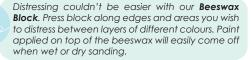
- Apply with light pressure of your brush to glide across the surface with enough paint on your brush that you do not see paint lines left behind. If you see lines, remove excess paint off your brush and apply with a lighter touch.
- Recoat after 2 hours. On surfaces with a glossy finish or where Ultra Grip was used, wait 12 hours between coats for best results.



#### Distressing is EASY with Fusion™!

Rustic Look: Use a 220 grit sandpaper to distress and wear away to your desired look. For an aged or washed out look, try dry brushing. Dab your brush into paint, remove excess leaving your brush feeling dry, then brush over top.

Natural Look: Wet distress with a damp cloth 30 minutes after application.



# FINISH

- Fusion™ has a built in top coat that is very durable, stain resistant and waterproof once cured (approximately 21 days).
- Fusion dries to a gorgeous soft, matte finish. For an increased sheen, add our Wax Finish available in Black, Espresso and Metallic Tints for added effects.
- Our Tough Coat™ Matte Wipe-On Poly is a non-yellowing finish that provides superior durability for super high traffic areas such as kitchen cabinets or table tops.
- Fusion Hemp Oil is a gorgeous finishing product, specifically for bare wood, new or old, to give it a hydrated look.

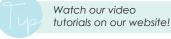
Build your confidence, learn the basics + great techniques in a Fusion Workshop from your local Fusion Mineral Paint merchant!

### ACCENT

Give your piece a little something extra! Fusion $^{\text{\tiny{M}}}$  offers a full range of accents to achieve a range of faux finish effects.

- All in One Stain & Finishing Oil
  This durable wood stain is excellent for
  table tops or flooring while adding a rich
  tint, available in 6 colours.
- Smooth Embossing Paste Pearl This gargeous easy to use zero VOC medium is tinted an iridescent pearl. Can be pushed through stencils to create raised patterns and texture. Can be finted with the tinting kit or Fusion™ paints.
- Metallic Paints These rich hues offer a gorgeous iridescent shimmer, made with pure mica pigments.

- Decoupage & Image Transfer Medium
  Transform your pieces with beautiful image transfers. Take any printed image and transfer it to your piece with this simple and easy to use one step medium.
- Glaze Achieve faux finish effects with our clear and antiquing glazes.



www.fusionmineralpaint.com